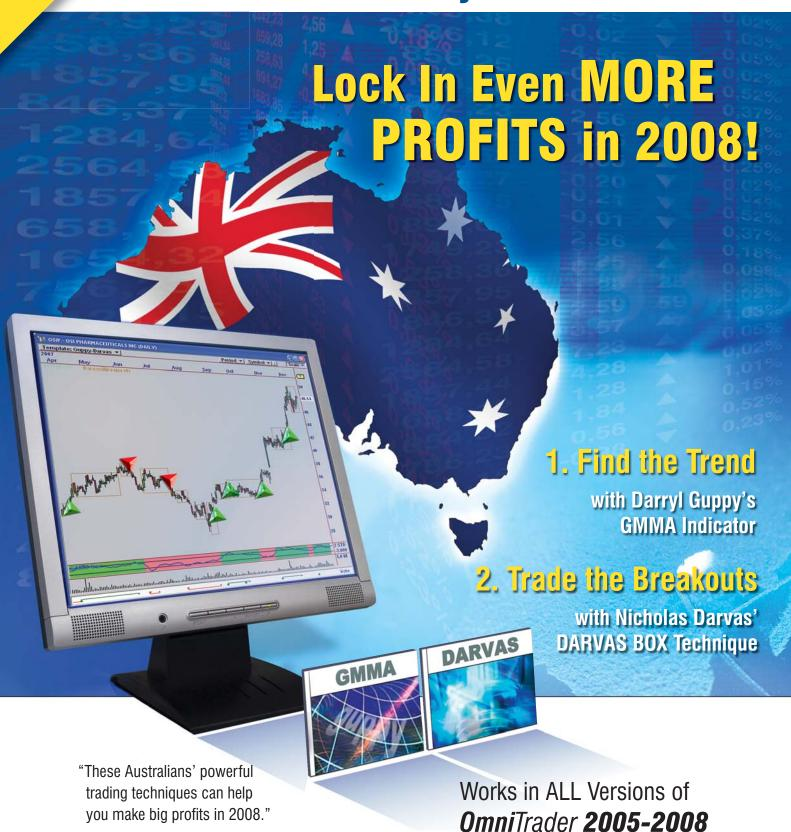
- Ed Downs, CEO and Founder

The Australian Dynamic Duo



Profits from Down-Under!



Ed Downs CEO and Founder Nirvana Systems, Inc.

What is it about Australia that produces trading genius? Over the years, quite a few trading experts have arisen from the land "down under", with the most renowned Aussies being Nicolas Darvas and Daryl Guppy.

When trading, there is one kind of trade that is particularly effective, provided you find the right setups—Breakouts in the direction of the primary Trend. These Australians have provided the solution for doing exactly that.

Identify the Trend...

Daryl Guppy developed a way to clearly show Trend changes in any chart, using a concept he called "Guppy Multiple Moving Averages" or GMMA. We improved on the original idea and developed an Indicator based on the GMMA concept, called GAMS—a very powerful Trend-identification tool.

Trade the Breakouts!

Nicolas Darvas, an Australian dancer, became quite famous when he ran an account to over \$2 million trading his "Darvas Box" concept. Based on the use of highs and lows to form a "box" in the chart, the technique is simple yet powerful. Many successful traders swear by Darvas Boxes—and you will discover why in this mailer.

The Perfect Combination

As you take a look at the charts you will begin to get an idea of how powerful these tools are—I know you will want them working for you in 2008.

The combined power of Darvas Box and GMMA is so great; we decided to combine them to create the Australian Dynamic Duo—just in time for 2008! Individually, they are available on our web site for just \$249 each. But, for this special New Year's offer, we are providing each for just \$199 or BOTH for \$249!

The markets are heating up! Now is the time to get the right tools and prepare to prosper in 2008.

Sincerely,

ED Downs

Ed Downs CEO and Founder, Nirvana Systems, Inc.



The Australian Dynamic Duo

Why is Guppy-Darvas so powerful?

Take a look at the chart on this page. The concept is simple. We want to make sure we are trading with the Trend. By examining the GMMA or GAMS Indicator, we can quickly determine whether the Trend is in our favor.


Once we have the Trend—we simply TRADE BREAKOUTS in the direction of Trend. To do this, we use Breakout Signals generated from the Darvas Box!

But we didn't stop at simply implementing the original concepts. We studied the trading opportunities and enhanced the Systems to generate better, more accurate Signals. When you order *the Duo*, you get several Indicators and Trading Systems based on the Guppy-Darvas concepts that are canned and ready to use.



The Guppy-Darvas method is simple and elegant. Trend is identified by the GAMS Indicator—shown as red and green zones. Then Darvas fires Breakout Signals in the Up-Trend and Down-Trend.

Daryl Guppy is an equities trader and author of several books, including *Market Trading Tactics* and *Better Stock Trading*. He is also well known for his teachings on the use of Multiple Moving Averages. The set up conditions that



Guppy emphasizes are based on convergence and divergence of traders and investors. The Indicator which he has created to reflect this sentiment is the Guppy Multiple Moving Average (GMMA).

Nicolas Darvas was a famous dancer, not a stock market professional. Yet he was able to make himself a millionaire several times over with his unique trading approach. Darvas wrote *How I Made*



\$2,000,000 in the Stock
Market which describes his
unique "Box System" that he
used to make his fortune. Many
of the stocks discussed in his
book are no longer traded, but
the basic principles he used are
still valid and valuable today.



Find the Trend...

Daryl Guppy pioneered the use of Multiple Moving Averages to find changes in the Long Term Trend. His specific collection of averages works well to find those places where a market is changing from accumulation to distribution, and vice-versa. According to Guppy,

""GMMA is a tool for understanding the nature and character of the Trend. It does this by tracking the inferred activity of short-term traders—the short-term group of averages—and the inferred activity of longer term investors—the long-term group of averages. It helps the trader to make a better decision about the most appropriate trading tactics to apply to a given trading opportunity."

After implementing Guppy's concept, we discovered that by using additional analysis on the averages, we could derive new Indicators that actually help us PREDICT change in Trend. One of them is GAMS.

The GAMS Indicator measures the difference between the sets of averages. If GAMS is above zero, the Trend is Up. Below zero—the Trend is Down. It's easy to create a "Color Chart" in OmniTrader that shows this relationship (see chart, right).

We also wrote a GAMS System that generates Buy and Sell Signals when GAMS goes through zero. The included Indicators and Systems make it easy to use the GMMA concept to identify powerful, Trend-following trades.

We also created a Trading System based on GAMS that generates Buy and Sell Signals when GAMS goes through zero. The Signals generated by GAMS can be used to automatically identify early Trend reversals.

Seeing the Trend Has Never Been Easier



The GMMA Indicator provides a clear indication of Trend. As a new Trend develops, the faster averages (blue) separate from the slower ones (red). The GAMS oscillator measures the difference, which can be rendered as a ColorChart. You can use GMMA as a Visual Filter or activate the included Strategies to fire Signals when a change in Trend is detected.

The Nirvana GMMA Plug-in Includes:

Indicators

- GMMA Indicator
- GA Separation Indicator*
- GMMA Oscillator Indicator*
- GAMS Oscillator Indicator*
- GMMAD Indicator*

Systems

- GMAS System*
- GMMAB System*

Strategy

- GMMA Strategy*
- *Exclusive to OmniTrader

You also receive *Trading with the Guppy Multiple Moving Average* written by Daryl Guppy himself specifically for Nirvana Customers.



Trade the Breakouts!

While investing in the Aussie market, Darvas noticed that price would often form a range before a strong Breakout would occur at the upper boundary. The boundaries look like a "box", which is how the Darvas Box gets its name.

The Darvas method is based on a series of rules for drawing these boxes (the rules are fully disclosed in the documentation that comes with Darvas). Darvas drew his boxes on equities. When one formed, he placed orders in the market to trade the Breakouts.

After a successful history trading with his new tool, Darvas wrote about it in, *How I Made \$2 Million in the Stock Market*. The book got us looking at Darvas Boxes! Plus, we discovered a number of customers (Australians in particular) were big fans of Darvas' work.

With OmniTrader, we were able to test Darvas extensively. This is clearly a powerful Breakout technique! Included in the Darvas Package is Darvas' original method, implemented as both an Indicator and a Trading System.

The original method was intended for trading Long only, so we added new rules to capture downside breaks for Short Trades, calling the resulting System "Darvas Box – Nirvana."

The power of the Darvas Box method is clear in the example to the right. This is THE Breakout Strategy you will want running in OmniTrader for 2008!

The Box Identifies Strong Breakouts



When the Darvas Box Indicator or System is plotted, you can see the Boxes forming according to the Darvas Box Rules. Once the right combination of highs and lows is detected, the box forms and the Signal is fired. Virtually every Signal in this chart for OCN was profitable!

The Nirvana Darvas Box Plug-in Includes:

Indicators

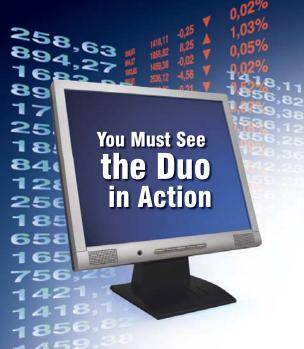
- · Darvas Box Classic Indicator
- Darvas Box Nirvana Indicator*
- Darvas Box Classic Support Indicator*
- Darvas Box Classic Resistance Indicator*
- Darvas Box Classic Support/Resistance Indicator*

Systems

- Darvas Box Classic System (DAR-B)
- Darvas Box Nirvana System (DAN-B)*
- Darvas Box Support/Resistance System (DSR-B)*

Exit

- Darvas Box Classic Trailing Stop
- *Exclusive to OmniTrader



Guppy & Darvas are dynamite together!

The Guppy and Darvas Duo is based on a simple formula: Trade the Breakouts with the Primary Trend.

It's amazing how simple yet powerful the concept is. In the charts to the right, you can see the Darvas Box Systems firing Buy and Sell Signals after Trend direction has been identified by the GAMS Indicator.

You are going to be amazed at how well *the Duo* identifies the best Breakout trades the market has to offer—those that are in synch with the primary Trend!

NEW Strategy Included!

When you purchase the special package, you also get the Strategy that was used in these examples—the **Guppy-Darvas Breakout Strategy**. You will be able to employ this powerful Strategy as soon as you download the package!

Guppy GMMA and Darvas Box were developed separately, and it was only recently that we realized the power of the combination. We are pleased to bring this combined offering to our loyal OmniTrader users in 2008.

The Dynamic Duo at Work



Here you can see the effect of combining the 2 Strategies: GMMA for the Trend Identification and Darvas Boxes for the Breakouts. Again, all identified trades in this chart were profitable!



Our Nirvana version of Darvas does a fabulous job of finding Short Breakouts, as shown in this chart for ACF.

Lock in Even MORE Profits in 2008 with the Australian Dynamic Duo Order by January 30th and SAVE!

Nirvana's Guppy Multiple Moving	
Average (GMMA) Plug-in	\$199
By automating the analysis associated with Daryl Guppy's GMMA Indicator, OmniTrader	Reg. \$249
can now deliver trading opportunities in the direction of the current Trend.	

Nirvana's Darvas Box Plug-in.

... \$199

Working with the basic premise of the Darvas Box method, we have created a comprehensive set of Indicators, Trading Systems, and Strategies that help you trade the Breakouts in any market.

Reg. \$249



<u>Both GMMA and Darvas work with OmniTrader 2005-2008.</u> As part of our special package offer, get the **OmniTrader 2008 upgrade for just \$149** when purchased with the Australian Dynamic Duo.



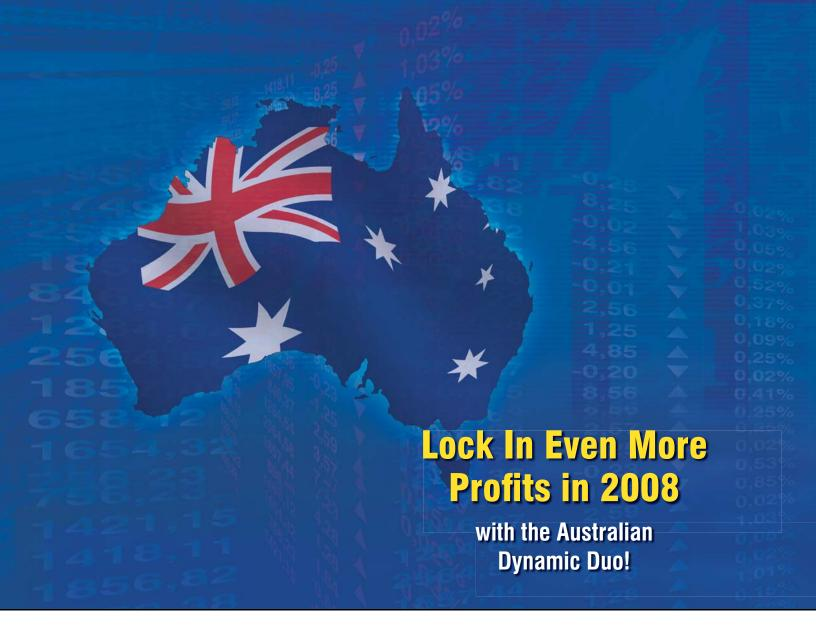
(reg. \$199)

Order today and download the plug-ins immediately!

Order Online: www.omnitrader.com/DynamicDuo

Call: 1-800-880-0338

Money Back Guarantee: Our software is backed by our unconditional Money Back Guarantee. If for any reason you are not fully satisfied, you may return the software, within 30 days of purchase, for a 100% refund, less shipping and handling. Texas residents add 8.25% sales tax.





7000 N. MoPac, Suite 425 Austin, Texas 78731 USA Toll Free 1. 800. 880. 0338

www.omnitrader.com

PRESORTED FIRST CLASS MAIL U.S. POSTAGE

PAID AUSTIN, TX PERMIT #1546



Lock in Even MORE Profits in 2008 with the Australian Dynamic Duo Order by January 30th and SAVE!

Nirvana's Guppy Multiple Moving Average (GMMA) Plug-in	\$199
By automating the analysis associated with Daryl Guppy's GMMA Indicator, OmniTrader can now deliver trading opportunities in the direction of the current Trend.	Reg. \$249
Nirvana's Darvas Box Plug-in	\$199
Working with the basic premise of the Darvas Box method, we have created a comprehensive set of Indicators, Trading Systems, and Strategies that help you trade the Breakouts in any market.	Reg. \$249



Order today and download the plug-ins immediately!

Order Online: www.omnitrader.com/DynamicDuo

Call: 1-800-880-0338

Money Back Guarantee: Our software is backed by our unconditional Money Back Guarantee. If for any reason you are not fully satisfied, you may return the software, within 30 days of purchase, for a 100% refund, less shipping and handling. Texas residents add 8.25% sales tax.